Figures





Figure 2. Typical mulching equipment.



Figure 3. Typical vibratory plow.

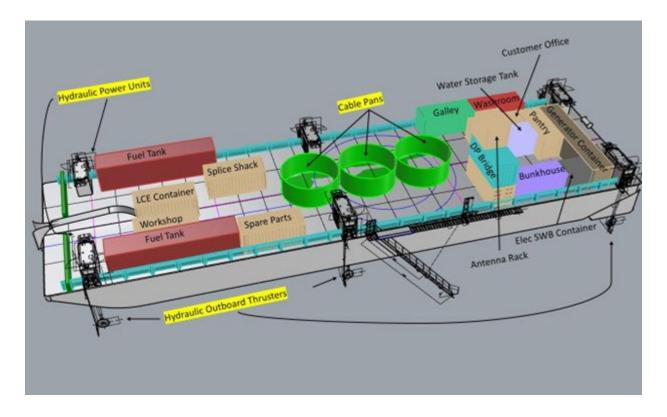


Figure 4. Graphic of the cable lay barge (CLB).

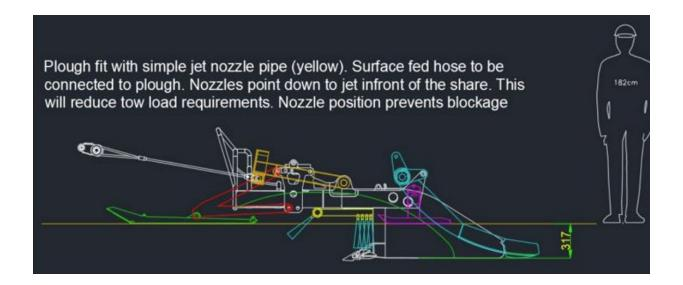


Figure 5. Graphic of the scratch plow.



Figure 6. Graphic of the jet plow.

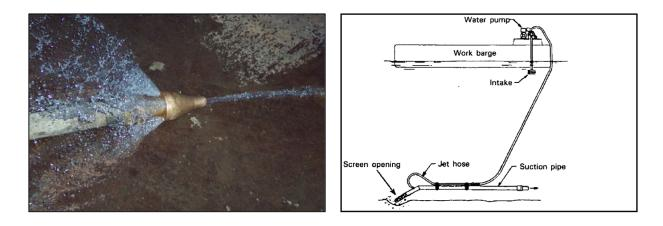


Figure 7. Photo and graphic examples of diver jetting.

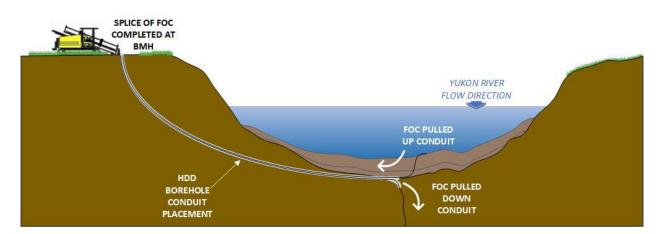


Figure 8. Graphic of horizontal directional drilling.



Figure 9. Typical all terrain Ditch Witch.



Figure 10. Photo of a typical beach manhole (BMH).



Figure 11. Photo of a typical communications shelter.

